

2019-2020 FACTS AND FIGURES

DEPARTMENT OF INSTITUTIONAL RESEARCH, PLANNING, & ASSESSMENT





J877

JACKSON STATE UNIVERSITY

Challenging Minds, Changing Lives

JSU is the fourth largest state-supported institution in Mississippi. It was founded in 1877 by the American Baptist Home Mission Society. In 1979, Jackson State University was designated the Urban University of the State of Mississippi. It is accredited by the Commission of the Southern Association of Colleges and Schools to award the bachelors', masters', education specialist, Doctor of Education and Doctor of Philosophy degrees. JSU now offers 45 bachelors', 34 masters', 1 specialist-in-education and 13 doctoral degrees.



ENROLLMENT PROFILE FALL 2019

All Students	7,020	100.0%
Full-Time Part-Time	4,736 2,284	67.46% 32.54%
Full-Time Equivalent (F.T.E.)	5635	
Freshmen Sophomores Juniors Seniors	1,202 986 1,146 1,818	17.12% 14.04% 16.32% 25.90%
Total Undergraduate Total Graduate	5,152 1,868	73.39% 26.61%
Women Men	4,746	67.61% 32.39%
African-American	2,274 6,410	91.31%
Caucasian Hispanic Asian/Oriental Native American Multi Racial	364 84 56 21 85	5.19% 1.20% 0.79% 0.30% 1.21%



ACADEMIC DATA BY SCHOOL ENROLLMENT, FALL 2019 DEGREES AWARDED, 2018-19

ENROLLMENT

College of Business

810

11.54%

College of Education & Human **Development**

1,852

26.38%

College of Health Sciences

990

14.10%

College of Liberal Arts

1501

21.38%

College of Science, Engineering, &

Technology 1794

25.56%

Undecided Undergraduates

62


0.88%

Non-degree Seeking Graduates

0.16%

DEGREES AWARDED

DEGITEE AWAITSED		
College of Business	196	11.48%
College of Education & Human		
Development	549	32.14%
College of Liberal Arts	272	15.93%
College of Public Services	192	11.24%
College of Science, Engineering, & Tech.	368	21.5%
School of Public Health	131	7.66%



STUDENT FEES FY 2019-20

(PER YEAR)

In-State Tuition		\$8,270
Out-of-State Tuition		\$9,445
Residence Hall (double occupanc	·v)	\$5,745
Meal Plan (All Access 7 days)		\$3,958
FACULTY, FALL 2019	523	
Full-time Teaching Faculty	338	64.63%
Part-time Faculty	185	35.37%
Number Tenured	159	30.40%
Men	246	47.04%
Women	277	52.96%
STAFF, FALL 2019	1,334	
Executive, Administrative, & Managerial	27	2.02%
Faculty	528	39.58%
Other Professionals (Support / Services)	422	31.63%
Technical and Paraprofessional	25	1.87%
Clerical and Secretarial	104	7.80%
Skilled Crafts	19	1.42%
Service / Maintenance	102	7.65%
Student Instruction / Research Assistants	107	8.02%



PROGRAMS

TOP FIVE UNDERGRADUATE PROGRAMS:

Criminal luctice and Correctional Compage DC 2	21
Criminal Justice and Correctional Services BS 3	
Social Work BSW 30	03
Business Administration BBA 2	73
Child Care and Family Education BS 27	71

TOP FIVE GRADUATE PROGRAMS:

Early Childhood Education MSED	184
Education EDS	166
Social Work MSW	165
Education Administration PHD	95
Public Administration PHD	81




BUDGETED REVENUES & BUDGETED EXPENDITURES

BUDGETED REVENUES, FY 2019-2020

Tuition & Fees	\$	53,554,355.00
State Appropriations	\$	44,491,321.00
Sales & Services	\$	250,000.00
Other Revenue	\$	2,250,000.00
Total Education and General:	\$	100,545,676.00
Auxiliary Enterprises Health & Recreational Services	\$ \$	26,031,034.00
University Stadium	\$ \$	1,848,598.00
Athletics	\$ \$	1,228,094.00
TOTAL REVENUES:	Φ	9,216,000.00
TOTAL REVERSES.	Ψ	138,869,402.00

BUDGETED EXPENDITURES FY 2019-2020

UILU, I	2013-2020
\$	42,758,022.00
	1,181,606.00
	732,947.00
	8,827,405.00
	8,600,369.00
	19,138,192.00
	11,343,117.00
	7,860,948.00
	103,071.00
	100,545,676.00
\$	26,031,034.00
\$	1,848,598.00
\$	1,228,094.00
	9,216,000.00
	138,869,402.00
	\$ \$ \$ \$ \$ \$ \$ \$ \$ \$ \$ \$ \$ \$ \$



RESIDENCY

MISSISSIPPI RESIDENTS: 4,860

Top Five Counties:

Warren - 116 Hinds - 2,328 Copiah- 108 Madison - 414

Rankin - 301

OUT-OF-STATE RESIDENTS: 1,927 27.45%

69.23%

Top Five States:

Illinois - 413 Tennessee- 173 Louisiana - 235 Arkansas- 110

Georgia - 187

INTERNATIONAL: 233 3.32%

Top Five Countries:

China - 33 Saudia Arabia- 15 Ethiopia - 14

Nigeria - 27 India - 24

REGISTRATION TYPE:

First Time Freehman	OF A
First-Time Freshman	854
Returning Undergraduate Student 3	5552
Readmitted Student	267
First-Time Transfer Student	402
Returning or Transfer Graduate Student 1	362
Transient Student	14
High School Taking College Courses	1
Non-Formula Students 21 and Over	2
First-Time Graduate Student	506
Other	6
Returning Post Baccalaureate	7
Readmitted- Complete to Compete	43
First-Time Transfer Student Complete to Compete	4



RESIDENCE

CAMPUS RESIDENTS:

2,464 35.10%

F	Ε	М	Α	L	ES	

Alexander West Hall
Campbell South
McAlister/Whiteside
Transition Hall
TOTAL:

Designed Capacity	Housed
322	312
213	207
452	392
430	426
1,417	1,337


MALES

Alexander East Hall Campbell North John W. Dixon

MALES/FEMALES

University Pointe

320	298
205	202
291	287
816	787
372	340
2,605	2,464



Department of Institutional Research, Planning, & Assessment

P.O. Box 17147

Telephone: (601) 979-2484 Telefax: (601) 979-4054

www.jsums.edu/institutionalresearch

