

## 2020-2021 FACTS AND FIGURES

DEPARTMENT OF INSTITUTIONAL RESEARCH, PLANNING, & ASSESSMENT





# **J**877

#### JACKSON STATE UNIVERSITY

Challenging Minds, Changing Lives

JSU is the fourth largest state-supported institution in Mississippi. It was founded in 1877 by the American Baptist Home Mission Society. In 1979, Jackson State University was designated the Urban University of the State of Mississippi. It is accredited by the Commission of the Southern Association of Colleges and Schools to award the bachelors', masters', education specialist, Doctor of Education and Doctor of Philosophy degrees. JSU now offers 45 bachelors', 34 masters', 1 specialist-in-education and 13 doctoral degrees.



## ENROLLMENT PROFILE FALL 2020

All Students	6,921	100.0%
Full-Time	5,107	73.79%
Part-Time	1,814	26.21%
Full-Time Equivalent (F.T.E.)	5785	
Freshmen	1,037	14.98%
Sophomores	849	12.27%
Juniors	1,121	16.20%
Seniors	1,661	24.00%
Total Undergraduate	4,668	67.45%
	2,253	32.55%
Total Graduate	2,200	
Women	4,796	69.30%
Men	2,125	30.70%
Black/African American	6,302	91.06%
White	383	5.53%
Hispanic	74	1.07%
Asian	54	0.78%
American Indian	30	0.43%
Multiracial	77	1.11%



# ACADEMIC DATA BY SCHOOL ENROLLMENT, FALL 2020 DEGREES AWARDED, 2019-20

#### **ENROLLMENT**

**College of Business** 

716

10.35%

College of Education & Human **Development** 

2,084

30.10%

**College of Health Sciences** 

985

14.23%

**College of Liberal Arts** 

1,383

19.98%

College of Science, Engineering, &

**Technology** 

1,584

22.89%

**Undecided Undergraduates** 

163


2.36%

Non-degree Seeking Graduates

0.09%

#### **DEGREES AWARDED**

College of	Business	1	76	11.02%
College of I	Education & Human Deve	elopment <b>5</b> 3	35	33.50%
College of	Health Sciences	2	86	17.90%
College of	Liberal Arts	2	35	14.72%
College of	Science, Engineering,	& Tech. 3	65	22.86%
Total		1 5	07	



## STUDENT FEES FY 2020-21

(PER YEAR)

In-State Tuition		\$8,445
Out-of-State Tuition		\$9,445
Residence Hall (double occupand	cy)	\$5,745
Meal Plan (All Access 7 days)		\$3,958
FACULTY, FALL 2020	549	
Full-time Teaching Faculty	327	
Part-time Faculty	222	
Number Tenured	153	27.87%
Men	241	43.90%
Women	308	56.10%
STAFF, FALL 2020	1,236	
Executive, Administrative, & Managerial	25	2.02%
Faculty	549	44.42%
Other Professionals (Support / Services)	396	32.04%
Technical and Paraprofessional	12	0.97%
Clerical and Secretarial	98	7.93%
Skilled Crafts	12	0.97%
Service / Maintenance	76	6.15%
Student Instruction / Research Assistants	68	5.50%



## **PROGRAMS**

#### TOP FIVE UNDERGRADUATE PROGRAMS:

Biology 64	
Criminal Justice and Correctional Services 28	8
Social Work 25	1
Child Care and Family Education 24	0
Psychology 23	6

#### **TOP FIVE GRADUATE PROGRAMS:**

Teaching MAT	455
Social Work MSW	226
Education EDS	157
Early Childhood Education MSED	136
Education Administration PHD	102



# BUDGETED REVENUES & BUDGETED EXPENDITURES


#### **BUDGETED REVENUES, FY 2020-2021**

Tuition & Fees	\$	53,554,355.00
State Appropriations	\$	45,376,228.00
Sales & Services	\$	250,000.00
Other Revenue	\$	1,600,000.00
Total Education and General:	\$	100,780,583.00
Auxiliary Enterprises Health & Recreational Services	\$	21,390,744.00
University Stadium	\$ \$	1,851,806.00
Athletics	\$ \$	1,228,094.00
TOTAL REVENUES:	\$ \$	10,000,000.00
		135,251,227.00

BUDGETED EXPENDITUR	RES,	FY 2020-2021
Instruction	\$	40,948,896.00
Research	\$	946,510.00
Public Service	\$	509,593.00
Academic Support	\$	8,239,616.00
Student Services	\$	8,280,333.00
Institutional Support	\$	20,763,231.00
Operation and Maintenance	\$	11,343,841.00
Scholarships and Fellowships	\$	9,608,241.00
Mandatory/NonMandatory Transfers	\$	140,322.00
Total Education and General	\$	100,780,583.00
	\$	
Auxiliary Enterprises	\$	21,390,744.00
Health & Recreation Services	\$	1,851,806.00
University Stadium	\$	1,228,094.00
Athletics	•	10,000,000.00

135,251,227.00

**TOTAL REVENUES:** 



### RESIDENCY

**MISSISSIPPI RESIDENTS:** 4,654 67.24%

Top Five Counties:

Hinds - 2,083 Warren - 113 Copiah - 98 430 Madison -

Rankin -299

**OUT-OF-STATE RESIDENTS: 2,056** 29.71%

Top Five States:

Tennessee\_ 191 Illinois -409 Louisiana - 269 Texas - 131 Georgia - 220

**INTERNATIONAL:** 211 3.05%

*Top Five Countries:* 

Nigeria - 30 Saudia Arabia- 15 Canada - 13 China - 28

India - 17

#### **REGISTRATION TYPE:**

First-Time Freshman	623
Returning Undergraduate Student	3238
Readmitted Student	240
First-Time Transfer Student	381
Returning or Transfer Graduate Student	1296
Transient Student	18
High School Taking College Courses	1
Non-Formula Students 21 and Over	7
First-Time Graduate Student	958
Other	6
Summer Development	109
Readmitted- Complete to Compete	35
First-Time Transfer Student Complete to Comp	ete 9



# RESIDENCE HALLS

**CAMPUS RESIDENTS:** 

**1,210** 35.10%

Housed

188163

0

313

664

FEMALES	Designed Capacity
Alexander West Hall	322
Campbell South	213
McAlister/Whiteside	452
Transition Hall	430
TOTAL:	1.417


#### MALES

Alexander East Hall Campbell North John W. Dixon

#### MALES/FEMALES

**University Pointe** 

320	73
205	103
291	174
816	350
372	196
2,605	1,210



Department of Institutional Research, Planning, & Assessment

P.O. Box 17147

Telephone: (601) 979-2484 Telefax: (601) 979-4054

www.jsums.edu/institutionalresearch

